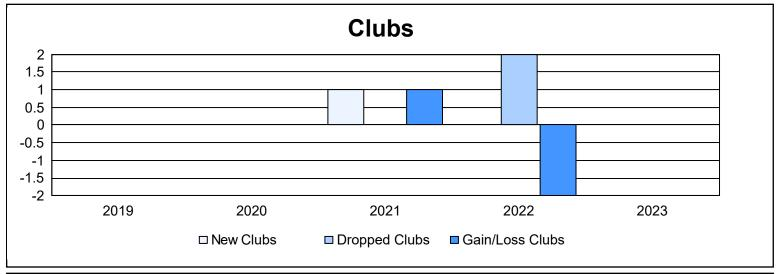
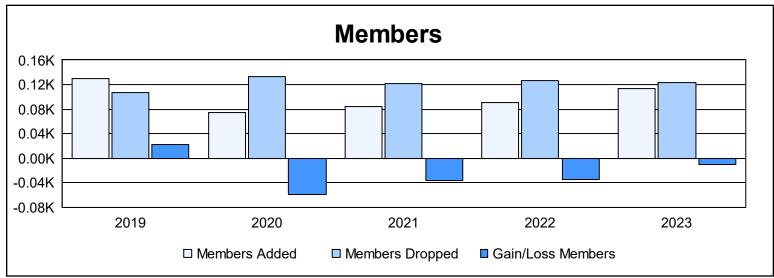
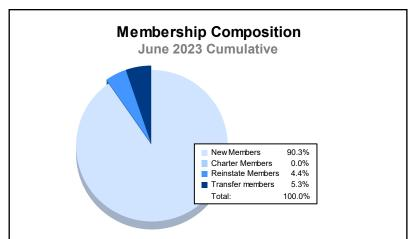
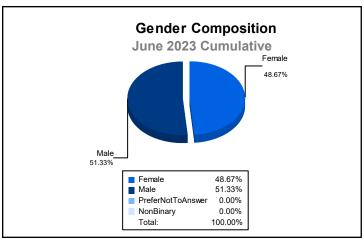
District N 4 As of June 2023 Cumulative

Year	New Clubs	Dropped Clubs	Gain/ Loss Clubs	New Members	Charter Members	Reinstate Members	Transfer Members	Total Member Added	Total Members Dropped	Gain/ Loss Members
2018-2019	0	0	0	123	2	0	4	129	107	22
2019-2020	0	0	0	61	3	3	7	74	133	-59
2020-2021	1	0	1	53	27	0	4	84	121	-37
2021-2022	0	2	-2	79	10	1	1	91	126	-35
2022-2023	0	0	0	102	0	5	6	113	124	-11
Average	0	0	0	84	8	2	4	98	122	-24









MBR0065 Page 2 of 2 5/10/2024 0:27:20PM